



BOARD MEMBERS: Lisa Thong, President Dr. Kari Williams, Vice President Jacquelyn Crabtree Andrew Drabkin Derick Matos Calimay Pham Christie Tran Steve Weeks

CALIFORNIA BOARD OF BARBERING AND COSMETOLOGY BOARD MEETING NOTICE AND AGENDA

Action may be taken on any item listed on the agenda.

PUBLIC TELECONFERENCE MEETING

August 3, 2020 9:00am – 10:00am

NOTE: Pursuant to the provisions of Governor Gavin Newsom's Executive Order N-29-20, dated March 17, 2020, neither Board member locations nor a public meeting location are provided. Public participation may be through teleconferencing as provided below.

Important Notices to the Public: The Board of Barbering and Cosmetology will hold a public meeting via a Webex Events. To participate in the WebEx Events meeting, please log on to this website the day of the meeting:

https://dca-ca.webex.com/dca-ca/onstage/g.php?MTID=e05ae4bd462595216d69f84681efc9c52

INSTRUCTIONS FOR PARTICIPATION: Please see the instructions attached hereto to observe and participate in the meeting using WebEx from a Microsoft Windows-based PC.

Members of the public may but are not obligated to provide their names or personal information as a condition of observing or participating in the meeting. When signing into the WebEx platform, participants may be asked for their name and email address. Participants who choose not to provide their names will be required to provide a unique identifier such as their initials or another alternative, so that the meeting moderator can identify individuals who wish to make public comment; participants who choose not to provide their email address may utilize a fictitious email address in the following sample format: XXXXX@mailinator.com.

Public comments will be limited to one minute unless, in the discretion of the Board, circumstances require a shorter period; members of the public will not be permitted to "yield" their allotted time to other members of the public to make comments.

As an alternative, members of the public who wish to observe the meeting without making public comment can do so (provided no unforeseen technical difficulties) at <u>https://thedcapage.wordpress.com/webcasts/</u>.

OPEN SESSION:

- 1. Call to Order/ Roll Call/ Establishment of Quorum (Lisa Thong)
- 2. Discussion and Possible Action Regarding Rulemaking Proposals:
 - Discussion and Possible Action Regarding Comments Received Regarding Title 16, CCR section 965.2 (Personal Service Permit)
- Public Comment on Items Not on the Agenda Note: The Board may not discuss or take any action on any item raised during this public comment section, except to decide whether to place the matter on the agenda of a future meeting (Government Code Sections 11125, 1125.7(a))
- 4. Adjournment

Action may be taken on any item on the agenda. The time and order of agenda items are subject to change at the discretion of the Board President and may be taken out of order. In accordance with the Bagley-Keene Open Meeting Act, all meetings of the Board are open to the public.

Note: This meeting will be Webcast, provided there are no unforeseen technical difficulties or limitations. To view the Webcast, please visit <u>https://thedcapage.wordpress.com/webcasts/</u>.

*Government Code section 11125.7 provides the opportunity for the public to address each agenda item during discussion or consideration by the Board prior to the Board taking any action on said item. Members of the public will be provided appropriate opportunities to comment on any issue before the Board, but the Board President may, at his or her discretion, apportion available time among those who wish to speak. Individuals may appear before the Board to discuss items not on the agenda; however, the Board can neither discuss nor take official action on these items at the time of the same meeting (Government Code sections 11125, 11125.7(a)).

The meeting is being held via Webex Events. The meeting is accessible to the physically disabled. A person who needs disability-related accommodation or modification in order to participate in the meeting may make a request by contacting: Marcene Melliza at (916) 575-7121, email: marcene.melliza@dca.ca.gov, or send a written request to the Board of Barbering and Cosmetology, PO Box 944226, Sacramento, CA 94244. Providing your request is a least five (5) business days before the meeting will help to ensure availability of the requested accommodations. TDD Line: (916) 322-1700.

HOW TO – Join – DCA WebEx Event



The following contains instructions to join a WebEx event hosted by the Department of Consumer Affairs (DCA).

NOTE: The preferred audio connection to our event is via telephone conference and not the microphone and speakers on your computer. Further guidance relevant to the audio connection will be outlined below.

1. Navigate to the WebEx event link provided by the DCA entity (an example link is provided below for reference) via an internet browser.

Example link:

https://dca-ca.webex.com/dca-ca/onstage/g.php?MTID=eb0a73a251f0201d9d5ef3aaa9e978bb5

California Department of Tech	nnol × +								
\leftrightarrow \rightarrow C \square dca-ca.we	ebex.com/mw3300/mywebex/default.do?nom	enu=true&siteurl=dca-ca&	aservice=6&rnd=0.5620	03235914354&main_url=	https%3A%2F%2F	dca-ca.webex.com%2Fe	c3300%2Feventcenter%	2Fevent%2FeventAction.c	do%3Fl
🔢 Apps 🛛 PreProd SimpliGo	v 🛐 Prod SimpliGov @ Christian Brothers	W3 Web Content Acces	Ferris Bueller's Day	W3 PDF Techniques Te	OCA Password	Rese			
	GOV California Department of Consumer Affa	irs							
Event Informatio	n: 3/26								
Event status:	Started				Joi	n Event Now			
Date and time:	Thursday, March 26, 2020 10:30 am Paclif: Daylight Time (San Francisco, GMT-07:00) Change time zone			т	To join this event, provide the following information.				
Duration:	1 hour				F	irst name:		1	
Description:					L	ast name:			
					E	mail address:			
By joining this event, you	are accepting the Cisco Webex Terms of Serv	ice and Privacy Statement			E	vent password:		۹	
							Join Now		
							🚽 Join by	browser NEW!	
							If you are t	he host, start your event.	

2. The details of the event are presented on the left of the screen and the required information for you to complete is on the right. NOTE: If there is a potential that you will participate in this event during a Public Comment period, you must identify yourself in a manner that the event Host can then identify your line and unmute it so the event participants can hear your public comment. The 'First name', 'Last name' and 'Email address' fields do not need to reflect your identify. The department will use the name or moniker you provide here to identify your communication line should you participate during public comment.

HOW TO – Join – DCA WebEx Event

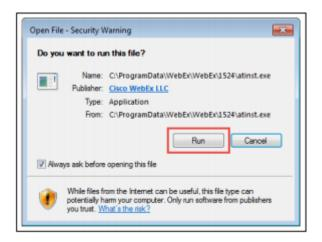


California Department of Ter	chnol × +				
→ C n dca-ca.w	vebex.com/mw3300/mywebex/default.do?non	nenu=true&siteurl=dca-ca&service=6&rnd=0.5620	003235914354&main_url=	https%3A%2F%2Fdca-ca.webex.com%2Fec3	300%2Feventcenter%2Fevent%2FeventAction
Apps 🛛 PreProd SimpliG	ov 👿 Prod SimpliGov 🛞 Christian Brothers	WS Web Content Acces Ferris Bueller's Day	W3 PDF Techniques Te	OCA Password Rese	
	California Department of Consumer Affa	irs			
Event Informatio	on: 3/26				
Event status:	Started			Join Event Now	
Date and time:	Thursday, March 26, 2020 10:30 am Pacific Daylight Time (San Francisco Change time zone			To join this event, provide	the following information.
Duration:	1 hour			First name:	±
Description:				Last name:	
				Email address:	
				Event password:	·····
By joining this event, you	are accepting the Cisco Webex Terms of Ser	vice and Privacy Statement.			↗
					-
					Join Now
					- Join by browser NEW!
				-	If you are the host, start your event

3. Click the 'Join Now' button.

NOTE: The event password will be entered automatically. If you alter the password by accident, close the browser and click the event link provided again.

4. If you do not have the WebEx applet installed for your browser, a new window may open, so make sure your pop-up blocker is disabled. You may see a window asking you to open or run new software. Click 'Run'.



Depending on your computer's settings, you may be blocked from running the necessary software. If this is the case, click 'Cancel' and return to the browser tab that looks like the window below. You can bypass the above process.



Starting Webex...



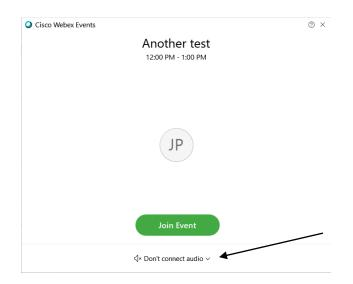
Still having trouble? Run a temporary application to join this meeting immediately.

- 5. To bypass step 4, click 'Run a temporary application'.
- 6. A dialog box will appear at the bottom of the page, click 'Run'.

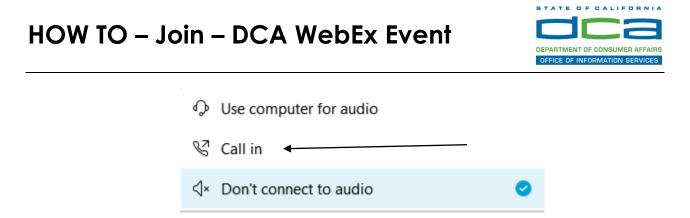


The temporary software will run, and the meeting window will open.

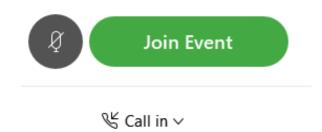
7. Click the audio menu below the green 'Join Event' button.



8. When the audio menu appears click 'Call in'.



9. Click 'Join Event'. The audio conference call in information will be available after you join the Event.



10. Call into the audio conference with the details provided.

Call In	×
Call in from another application ()	
1. Call	
US Toll	
Show all global call-in numbers	
2. Enter	
Access code Attendee ID	

NOTE: The audio conference is the preferred method. Using your computer's microphone and speakers is not recommended.



Once you successfully call into the audio conference with the information provided, your screen will look like the screen below and you have joined the event.

Congratulations!

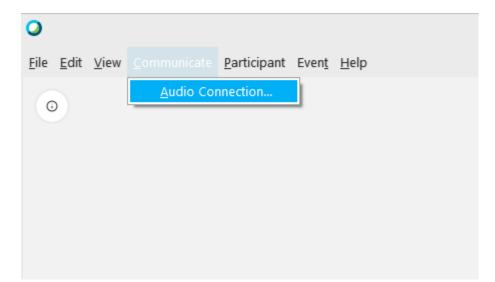
0	Cisco Webex Events	×
Eile Edit View Communicate Participant Event Help		
	SO	
	30	
	(8)	
NOTE Varue au alia lina in ma	ited and can only be unmuted by th	a a cara da la a ad

NOTE: Your audio line is muted and can only be unmuted by the event host.

If you join the meeting using your computer's microphone and audio, or you didn't connect audio at all, you can still set that up while you are in the meeting.

Select 'Communicate' and 'Audio Connection' from top left of your screen.





The 'Call In' information can be displayed by selecting 'Call in' then 'View'

	Audio Connection	
	You're not connected to audio.	
Conne	ect to audio	
Ŷ	Use computer for audio 🕸	
S	Call in	

You will then be presented the dial in information for you to call in from any phone.



Participating During a Public Comment Period

At certain times during the event, the facilitator may call for public comment. If you would like to make a public comment, click on the 'Q and A' button near the bottom, center of your WebEx session.

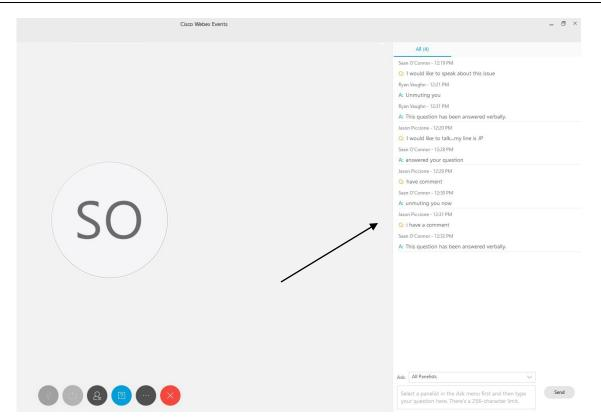


This will bring up the 'Q and A' chat box.

NOTE: The 'Q and A' button will only be available when the event host opens it during a public comment period.

HOW TO - Join - DCA WebEx Event





To request time to speak during a public comment period, make sure the 'Ask' menu is set to 'All panelists' and type 'I would like to make a public comment'.

Attendee lines will be unmuted in the order the requests were received, and you will be allowed to present public comment.

NOTE: Your line will be muted at the end of the allotted public comment duration. You will be notified when you have 10 seconds remaining.