

CALIFORNIA BOARD OF BARBERING AND COSMETOLOGY



MEMBERS OF THE BOARD Lisa Thong, President Dr. Kari Williams, Vice President Jacquelyn Crabtree Andrew Drabkin Derick Matos Calimay Pham Christie Tran Steve Weeks

BOARD REINSTATEMENT HEARINGS

Action may be taken on any item listed on the agenda.

PUBLIC TELECONFERENCE MEETING

September 15, 2020

9:00am – Until Completion of Business

NOTE: Pursuant to the provisions of Governor Gavin Newsom's Executive Order N-29-20, dated March 17, 2020, neither Board member locations nor a public meeting location are provided. Public participation may be through teleconferencing as provided below.

Important Notices to the Public: The Board of Barbering and Cosmetology will hold a public meeting via a Webex Events. To participate in the WebEx Events meeting, please log on to this website the day of the meeting:

https://dca-ca.webex.com/dca-Ca/onstage/g.php?MTID=eddd0268abe9bdf24c219c2a1871d8c39

INSTRUCTIONS FOR PARTICIPATION: Please see the instructions attached hereto to observe and participate in the meeting using WebEx from a Microsoft Windows-based PC

AGENDA

OPEN SESSION:

- 1. Call to Order/ Roll Call/ Establishment of Quorum
- 2. Petition for Reinstatement Hearings
 - Kim Anh Thi Nguyen Chao
 - Guillermo Benitez

CLOSED SESSION:

A. Pursuant to Government Code section 11126 (c)(3), the Board will meet in Closed Session to deliberate on disciplinary matters, including the above petitions.

RECONVENE OPEN SESSION:

3. Adjournment

Action may be taken on any item on the agenda. The time and order of agenda items are subject to change at the discretion of the Board President and may be taken out of order. In accordance with the Bagley-Keene Open Meeting Act, all meetings of the Board are open to the public.

*Government Code section 11125.7 provides the opportunity for the public to address each agenda item during discussion or consideration by the Board prior to the Board taking any action on said item. Members of the public will be provided appropriate opportunities to comment on any issue before the Board, but the Board President may, at his or her discretion, apportion available time among those who wish to speak. Individuals may appear before the Board to discuss items not on the agenda; however, the Board can neither discuss nor take official action on these items at the time of the same meeting (Government Code sections 11125, 11125.7(a)).

The meeting is being held via Webex Events. The meeting is accessible to the physically disabled. A person who needs disability-related accommodation or modification in order to participate in the meeting may make a request by contacting: Marcene Melliza at (916) 575-7121, email: marcene.melliza@dca.ca.gov, or send a written request to the Board of Barbering and Cosmetology, PO Box 944226, Sacramento, CA 94244. Providing your request is a least five (5) business days before the meeting will help to ensure availability of the requested accommodations. TDD Line: (916) 322-1700.

HOW TO – Join – DCA WebEx Event



The following contains instructions to join a WebEx event hosted by the Department of Consumer Affairs (DCA).

NOTE: The preferred audio connection to our event is via telephone conference and not the microphone and speakers on your computer. Further guidance relevant to the audio connection will be outlined below.

1. Navigate to the WebEx event link provided by the DCA entity (an example link is provided below for reference) via an internet browser.

Example link:

https://dca-ca.webex.com/dca-ca/onstage/g.php?MTID=eb0a73a251f0201d9d5ef3aaa9e978bb5

California Department of Tech	nnoi × +							
← → C 🔒 dca-ca.w	ebex.com/mw3300/mywebex/default.do?nom	enu=true&siteurl=dca-ca&	kservice=6&rnd=0.5620	03235914354&main_url=I	https%3A%2F%	2Fdca-ca.webex.com%2Fec3	3300%2Feventcenter%2Feve	ent%2FeventAction.do%3F
👖 Apps 🛛 PreProd SimpliGo	v 🛐 Prod SimpliGov 🛞 Christian Brothers	W3 Web Content Acces	Ferris Bueller's Day	W3 PDF Techniques Te	OCA Passwo	ord Rese		
	California Department of Consumer Affa	irs						
Event Informatio	n: 3/26							
Event status:	6 Started					Join Event Now		
Date and time:	Thursday, March 26, 2020 10:30 am Pacific Daylight Time (San Francisco, Change time zone	GMT-07:00)				To join this event, provide	the following information.	
Duration:	1 hour					First name:		ă.
Description:						Last name:		
						Email address:		
By joining this event, you	are accepting the Cisco Webex Terms of Serv	ice and Privacy Statemen	L.			Event password:		Ð
							Join Now	
							- Join by brow	vser NEW!
							If you are the ho	st. start vour event.

2. The details of the event are presented on the left of the screen and the required information for you to complete is on the right. NOTE: If there is a potential that you will participate in this event during a Public Comment period, you must identify yourself in a manner that the event Host can then identify your line and unmute it so the event participants can hear your public comment. The 'First name', 'Last name' and 'Email address' fields do not need to reflect your identify. The department will use the name or moniker you provide here to identify your communication line should you participate during public comment.

HOW TO – Join – DCA WebEx Event



→ C dca-ca.v	repercom/mwssoo/mywebex/default.dofnom	nenu=true&siteurl=dca-ca&service=6&rnd=0.562	0052555145540cmain_un=1	https://dx/wzr/wzrdca-ca.webex.com/wzrecs	500%2Peventcenter%2Pevent%2PeventActio
pps 🛛 PreProd SimpliG	ov 🛐 Prod SimpliGov 🛞 Christian Brothers	W3 Web Content Acces 💿 Ferris Bueller's Day	W3 PDF Techniques Te	OCA Password Rese	
	California Department of Consumer Affa	hirs			
Event Information	on: 3/26				
vent status:	Started			Join Event Now	
ate and time:	Thursday, March 26, 2020 10:30 am Pacific Daylight Time (San Francisco Change time zone			To join this event, provide t	the following information.
	1 hour			First name:	ă.
uration:				Last name:	
				Email address:	
escription:				Email address: Event password:	@
escription:	I are accepting the Cisco Webex <u>Terms of Sen</u>	vice and Privacy Statement.			•••••
escription:	are accepting the Cisco Webex Terms of Sen	vice and Privacy Statement.			····· (þ)
escription:	are accepting the Cisco Webex Terms of Sen	vice and Privacy-Statement			▼
Duration: Description: By joining this event, you	I are accepting the Cisco Webex <u>Terms of Ser</u>	vice and Privacy Statement.			↓ Ioin Now → Join by browser NEW!

3. Click the 'Join Now' button.

NOTE: The event password will be entered automatically. If you alter the password by accident, close the browser and click the event link provided again.

4. If you do not have the WebEx applet installed for your browser, a new window may open, so make sure your pop-up blocker is disabled. You may see a window asking you to open or run new software. Click 'Run'.



Depending on your computer's settings, you may be blocked from running the necessary software. If this is the case, click 'Cancel' and return to the browser tab that looks like the window below. You can bypass the above process.



Starting Webex...



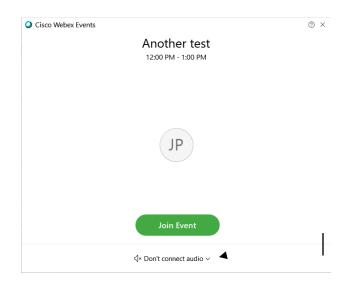
Still having trouble? Run a temporary application to join this meeting immediately.

- 5. To bypass step 4, click 'Run a temporary application'.
- 6. A dialog box will appear at the bottom of the page, click 'Run'.



The temporary software will run, and the meeting window will open.

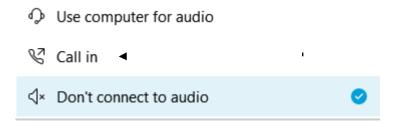
7. Click the audio menu below the green 'Join Event' button.



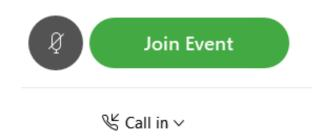
8. When the audio menu appears click 'Call in'.







9. Click 'Join Event'. The audio conference call in information will be available after you join the Event.



10. Call into the audio conference with the details provided.

	Call In	×
Call in from	another application 🕕	
1. Call		
US Toll	2	
Show all gl	obal call-in numbers	
2 Enter		
Access cod Attendee II		

NOTE: The audio conference is the preferred method. Using your computer's microphone and speakers is not recommended.



Once you successfully call into the audio conference with the information provided, your screen will look like the screen below and you have joined the event.

Congratulations!

O File Edit View Communicate Participant Event Help	Cisco Webex Events	×
Los For You Young Carobar Lad	SO	
	8	

NOTE: Your audio line is muted and can only be unmuted by the event host.

If you join the meeting using your computer's microphone and audio, or you didn't connect audio at all, you can still set that up while you are in the meeting.

Select 'Communicate' and 'Audio Connection' from top left of your screen.



0				
<u>F</u> ile <u>E</u> dit <u>V</u> iew		<u>P</u> articipant	Even <u>t</u>	<u>H</u> elp
0	<u>A</u> udio Cor	nnection		

The 'Call In' information can be displayed by selecting 'Call in' then 'View'

You're not connected to audio. Connect to audio		Audio Connection	
	Connect to audio		
			audio.
O Lise computer for audio [®]			
တ္ Us			You're not connected to a

You will then be presented the dial in information for you to call in from any phone.



Participating During a Public Comment Period

At certain times during the event, the facilitator may call for public comment. If you would like to make a public comment, click on the 'Q and A' button near the bottom, center of your WebEx session.

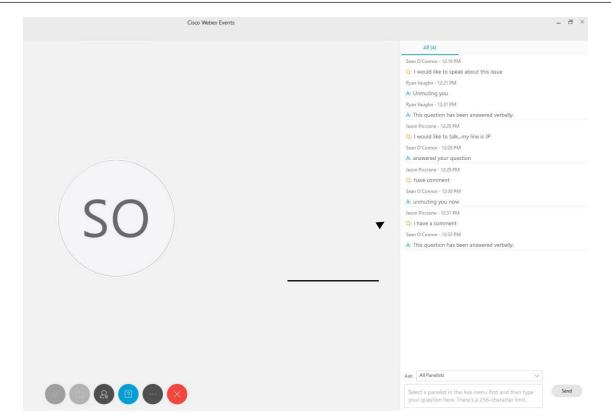


This will bring up the 'Q and A' chat box.

NOTE: The 'Q and A' button will only be available when the event host opens it during a public comment period.

HOW TO - Join - DCA WebEx Event





To request time to speak during a public comment period, make sure the 'Ask' menu is set to 'All panelists' and type 'I would like to make a public comment'.

Attendee lines will be unmuted in the order the requests were received, and you will be allowed to present public comment.

NOTE: Your line will be muted at the end of the allotted public comment duration. You will be notified when you have 10 seconds remaining.